
Ami Ami Dogs: More Seriously Cute Crochet

Ami Ami Dogs are the cutest crocheted dogs you'll ever see! With their big heads, adorable eyes, and fluffy tails, they're sure to make you smile. These little dogs are made from a soft, fluffy yarn and are perfect for cuddling. They're also a great way to use up leftover yarn.



Ami Ami Dogs 2: More Seriously Cute Crochet

by Mitsuki Hoshi

★ ★ ★ ★ ★ 4.3 out of 5

Language : English File size : 32012 KB Text-to-Speech : Enabled Screen Reader : Supported Enhanced typesetting: Enabled Print length : 72 pages



Ami Ami Dogs were created by Japanese artist Hiroko Kubota in 2002. She was inspired by the traditional Japanese art of amigurumi, which involves crocheting small, stuffed animals. Kubota's Ami Ami Dogs quickly became popular in Japan and around the world. Today, there are hundreds of different patterns available for crocheting Ami Ami Dogs.

Ami Ami Dogs are a great way to learn how to crochet. The patterns are relatively simple and the dogs are small, so they're a quick project to complete. Even beginners can easily crochet an Ami Ami Dog.

If you're looking for a cute and cuddly crochet project, then Ami Ami Dogs are the perfect choice. They're easy to make, adorable to look at, and sure to bring a smile to your face.

How to Crochet an Ami Ami Dog

To crochet an Ami Ami Dog, you will need the following materials:

- Worsted weight yarn in two colors
- 3.5mm crochet hook
- Polyester fiberfill
- Embroidery floss
- Yarn needle

Once you have gathered your materials, you can follow the steps below to crochet an Ami Ami Dog:

- 1. Make a magic ring with the main color yarn.
- 2. Chain 6 and slip stitch into the ring to form a circle.
- 3. Chain 2 and single crochet 11 times into the circle. Slip stitch to join.
- 4. Chain 2 and single crochet 2 times into each stitch around. Slip stitch to join.
- 5. Chain 2 and single crochet 3 times into each stitch around. Slip stitch to join.
- 6. Chain 2 and single crochet 4 times into each stitch around. Slip stitch to join.

- 7. Chain 2 and single crochet 5 times into each stitch around. Slip stitch to join.
- 8. Chain 2 and single crochet 6 times into each stitch around. Slip stitch to join.
- 9. Chain 2 and single crochet 7 times into each stitch around. Slip stitch to join.
- 10. Chain 2 and single crochet 8 times into each stitch around. Slip stitch to join.
- 11. Chain 2 and single crochet 9 times into each stitch around. Slip stitch to join.
- 12. Chain 2 and single crochet 10 times into each stitch around. Slip stitch to join.
- 13. Fasten off and leave a long tail for sewing.

To shape the head, sew the bottom edge of the head to the top edge, leaving a small opening for the ears. Stuff the head with polyester fiberfill and sew the opening closed.

To make the ears, chain 6 with the accent color yarn and slip stitch into the first chain to form a ring. Chain 2 and single crochet 11 times into the ring. Slip stitch to join. Fasten off and leave a long tail for sewing.


To attach the ears, sew the base of the ears to the top of the head. Fold the tips of the ears over and sew them down to create a floppy look.

To make the eyes, embroider two small circles onto the face with black embroidery floss.

To make the nose, embroider a small triangle onto the face with brown embroidery floss.

To make the mouth, embroider a small curved line onto the face with black embroidery floss.

Congratulations! You have now crocheted an Ami Ami Dog. Enjoy your new furry friend!



Ami Ami Dogs 2: More Seriously Cute Crochet

by Mitsuki Hoshi

★ ★ ★ ★ ★ 4.3 out of 5

Language : English

File size : 32012 KB

Text-to-Speech : Enabled

Screen Reader : Supported

Enhanced typesetting : Enabled

**Text-to-Speech : Enabled

**Text-to-Speech : Supported

**


Print length : 72 pages





50 Amazing Color Paintings Of Pierre Paul Prud'Hon French Romantic Painter

Pierre Paul Prud'Hon (1758-1823) was a French Romantic painter known for his graceful and ethereal compositions. His work is characterized by soft colors, delicate brushwork,...



Doctor Who Origin Stories: A Comprehensive Exploration of the Time Lord's Beginnings

The Mysterious Doctor The Doctor, the enigmatic protagonist of the long-running British science fiction television series Doctor Who,...