
Easy Guitar with Riffs and Solos Includes Tab Guitare

Embark on an extraordinary musical adventure as we delve into the captivating world of guitar riffs and solos, accompanied by the invaluable guidance of tab guitar notation. Whether you're a budding guitarist or an experienced musician seeking to broaden your horizons, this comprehensive guide will empower you to elevate your guitar playing skills to new heights.



Lynyrd Skynyrd Songbook: Easy Guitar with Riffs and Solos (Includes Tab) (GUITARE) by Lynyrd Skynyrd

4.4 out of 5

Language : English

File size : 23810 KB

Text-to-Speech : Enabled

Screen Reader : Supported

Enhanced typesetting : Enabled

Print length : 110 pages



Chapter 1: Fundamentals of Riffs and Solos

Lay the foundation for your guitar prowess by mastering the building blocks of riffs and solos. Discover the essential techniques, scales, and arpeggios employed by seasoned musicians to create captivating melodies and rhythmic grooves. Explore the art of fingerpicking and strumming patterns, unlocking the ability to weave intricate tapestries of sound.

Riffs: The Backbone of Rhythmic Grooves

- Understanding the Structure and Purpose of Riffs
- Common Riffs Patterns and Variations
- Creating Your Own Riffs: A Step-by-Step Guide
- Integrating Riffs into Songs and Performances

Solos: Unleashing Your Inner Virtuoso

- Techniques for Creating Expressive Solos
- Scales and Modes for Soloing
- Arpeggios: The Secret Weapon for Harmonic Embellishments
- Developing Your Own Soloing Style

Chapter 2: Tab Guitare: Your Gateway to Musical Notation

Unveil the secrets of tab guitar notation, a powerful tool that empowers you to decipher and play even the most intricate guitar parts. Learn how to read tab diagrams, navigate the guitar fretboard, and interpret the symbols representing various techniques.

Decoding Tab Guitar Notation

- Understanding the Structure of Tab Diagrams
- Interpreting Horizontal and Vertical Lines
- Symbols for Different Notes, Techniques, and Embellishments
- Tips for Translating Tab Notation into Actual Guitar Playing

Advanced Tab Techniques

- Extended Techniques Represented in Tab Notation
- Interpreting Tab for Alternate Tunings
- Navigating Complex Rhythms and Time Signatures
- Tab Notation for Lead Guitar Techniques

Chapter 3: Essential Riffs and Solos for Practice and Inspiration

Immerse yourself in a treasure trove of meticulously crafted guitar riffs and solos, presented in tab guitar notation for your learning and enjoyment.

Practice these examples to hone your skills and draw inspiration for your own musical creations.

Riff Collection

- Classic Rock Riffs
- Blues Riffs
- Funk Riffs
- Jazz Riffs
- Metal Riffs

Solo Anthology

- Minor Pentatonic Solos
- Major Pentatonic Solos
- Blues Solos
- Jazz Solos

Neo-Classical Solos

Chapter 4: Techniques for Mastering Riffs and Solos

Elevate your guitar playing to new heights by mastering advanced techniques essential for crafting dynamic riffs and expressive solos. Explore bending, hammer-ons, pull-offs, slides, and vibrato.

Bending: Adding Expression and Emotion

- Types of Bends and Their Applications
- Techniques for Precise and Controlled Bends
- Integrating Bends into Riffs and Solos

Hammer-Ons and Pull-Offs: Creating Seamless Transitions

- Executing Hammer-Ons and Pull-Offs with Accuracy
- Combining Hammer-Ons and Pull-Offs for Melodic Embellishments
- Incorporating Hammer-Ons and Pull-Offs into Riffs and Solos

Slides: Adding Depth and Texture

- Techniques for Smooth and Articulate Slides
- Using Slides to Create Emotional Impact
- Integrating Slides into Riffs and Solos

Vibrato: Enhancing Expression and Sustain

- Types of Vibrato and Their Applications
- Techniques for Controlled and Expressive Vibrato

Using Vibrato to Add Emotion and Life to Riffs and Solos

Chapter 5: Developing Your Unique Style and Voice

Discover the art of crafting your own signature sound by blending techniques, experimenting with different scales and arpeggios, and drawing inspiration from diverse musical influences.

Experimentation and Innovation

- Exploring Unconventional Scales and Arpeggios
- Combining Techniques in Unorthodox Ways
- Creating Your Own Riffs and Solo Ideas

Musical Influences and Inspiration


- Drawing Inspiration from Legendary Guitarists
- Exploring Different Genres and Musical Styles
- Incorporating Cultural and Personal Influences

Developing Your Unique Voice

- Finding Your Own Musical Identity
- Expressing Yourself Through Your Guitar Playing
- Creating Music that Resonates with Others

Congratulations on embarking on this musical journey! By embracing the techniques, knowledge, and inspiration presented in this guide, you possess the tools to unlock your potential as a guitarist. Remember, the path to mastery is an ongoing process that requires dedication and

consistent practice. Keep exploring, experimenting, and honing your skills, and you will undoubtedly achieve your musical aspirations.



Lynyrd Skynyrd Songbook: Easy Guitar with Riffs and Solos (Includes Tab) (GUITARE) by Lynyrd Skynyrd

★ ★ ★ ★ 4.4 out of 5Language : EnglishFile size : 23810 KBText-to-Speech : EnabledScreen Reader : SupportedEnhanced typesetting : Enabled

Print length




: 110 pages



50 Amazing Color Paintings Of Pierre Paul Prud'Hon French Romantic Painter

Pierre Paul Prud'Hon (1758-1823) was a French Romantic painter known for his graceful and ethereal compositions. His work is characterized by soft colors, delicate brushwork,...



Doctor Who Origin Stories: A Comprehensive Exploration of the Time Lord's Beginnings

The Mysterious Doctor The Doctor, the enigmatic protagonist of the long-running British science fiction television series Doctor Who,...