### Signing Third Grade Sight Words Using The American Manual Alphabet: Easy Peasy

Learning to read and write can be a challenge for any child. But for children who are deaf or hard of hearing, the task can be even more difficult.



American Sign Language - Fingerspelling Level 5 Sight Words: Signing Third Grade Sight Words using the American Manual Alphabet (Easy-Peasy American Sign Language (ASL)) by Chris DiPaolo

**★** ★ ★ ★ 5 out of 5 Language : English File size : 2377 KB Text-to-Speech : Enabled Enhanced typesetting: Enabled Word Wise : Enabled Print length : 596 pages Lending : Enabled Screen Reader : Supported



That's where sign language comes in. Sign language is a visual language that uses hand gestures, body movements, and facial expressions to communicate. It can be used to communicate anything from simple words to complex ideas.

One of the most important things that deaf or hard of hearing children can learn is how to sign the sight words. Sight words are words that are

commonly used and that do not need to be sounded out. They are essential for reading and writing fluency.

The American Manual Alphabet is a system of hand gestures that can be used to sign the letters of the alphabet. This alphabet can be used to sign any word, including sight words.

Teaching your child to sign sight words using the American Manual Alphabet is a fun and easy way to help them learn to read and write. It's also a great way to bond with your child and help them feel more connected to the world around them.

### How to Sign Third Grade Sight Words Using the American Manual Alphabet

To sign a sight word using the American Manual Alphabet, simply follow these steps:

- 1. Start with the first letter of the word.
- 2. Make the hand gesture for that letter.
- 3. Continue signing the letters of the word, one at a time.
- 4. When you have finished signing the word, release your hands.

Here are some examples of how to sign third grade sight words using the American Manual Alphabet:

The word "the" is signed by making the hand gesture for the letter "t" with your right hand and the hand gesture for the letter "h" with your left hand.

- The word "and" is signed by making the hand gesture for the letter "a" with your right hand and the hand gesture for the letter "n" with your left hand.
- The word "of" is signed by making the hand gesture for the letter "o" with your right hand and the hand gesture for the letter "f" with your left hand.

Once your child has learned how to sign the sight words, you can start practicing reading and writing with them. You can also use sign language to play games and tell stories.

#### **Benefits of Signing Third Grade Sight Words**

There are many benefits to signing third grade sight words, including:


- Improved reading fluency
- Increased writing fluency
- Enhanced vocabulary
- Improved comprehension
- Stronger connection to the deaf community

If you are the parent of a deaf or hard of hearing child, I encourage you to learn how to sign the American Manual Alphabet. It is a valuable tool that can help your child learn to read and write. It can also help them feel more connected to the world around them.

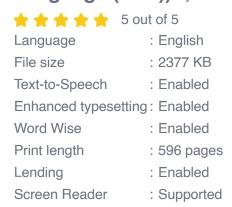
#### Resources

Handspeak

- LifePrint
- Signing Time



American Sign Language - Fingerspelling Level 5 Sight Words: Signing Third Grade Sight Words using the American Manual Alphabet (Easy-Peasy American Sign Language (ASL)) by Chris DiPaolo








## 50 Amazing Color Paintings Of Pierre Paul Prud'Hon French Romantic Painter

Pierre Paul Prud'Hon (1758-1823) was a French Romantic painter known for his graceful and ethereal compositions. His work is characterized by soft colors, delicate brushwork,...



# Doctor Who Origin Stories: A Comprehensive Exploration of the Time Lord's Beginnings

The Mysterious Doctor The Doctor, the enigmatic protagonist of the long-running British science fiction television series Doctor Who,...