
Tesla Car Basic Tips For Beginners: A Comprehensive Guide

Tesla cars are known for their cutting-edge technology and advanced features, but they can also be a bit daunting for first-time electric vehicle (EV) owners. If you're a new Tesla owner or considering one, here's a comprehensive guide to help you get started and make the most of your EV experience.



ALL YOU NEED TO KNOW ABOUT TESLA CAR: tesla car basic tips for beginners

★ ★ ★ ★ 5 out of 5

Language : English

File size : 17307 KB

Text-to-Speech : Enabled

Screen Reader : Supported

Enhanced typesetting : Enabled

Print length : 52 pages

Lending : Enabled



Charging Your Tesla

Charging your Tesla is essential for keeping it running smoothly. Here are some basic tips:

 Use the Tesla app: The Tesla app allows you to monitor your car's charging progress, find nearby charging stations, and even control charging remotely.

- Choose the right charging station: Tesla offers a variety of charging stations, including Superchargers, Destination Chargers, and Wall Connectors. Choose the one that best meets your needs and location.
- Plug in correctly: When plugging in your Tesla, make sure the charging port is aligned properly and the cable is securely connected.
- Monitor charging: Keep an eye on your car's charging progress through the Tesla app or the in-car display.

Driving Your Tesla

Driving a Tesla is different from driving a traditional gasoline-powered car. Here are some basic tips to help you get started:

- Start with Autopilot engaged: Autopilot is Tesla's advanced driving assistance system. It can help you stay centered in your lane, maintain a safe following distance, and even change lanes automatically.
- Use regenerative braking: Regenerative braking helps to capture energy when you slow down or brake, increasing your car's range.
- Monitor your speed: Tesla cars are fast, but it's important to stay within the speed limit and be aware of your surroundings.
- Use the navigation system: Tesla's navigation system is integrated with the car's performance and range, helping you plan your trips efficiently.

Maximizing Your Tesla's Performance

Here are some tips to help you get the most out of your Tesla's performance:

- Check tire pressure regularly: Proper tire pressure helps improve range and handling.
- Use Chill Mode: Chill Mode limits your car's acceleration, increasing range.
- Use Ludicrous Mode sparingly: Ludicrous Mode gives you maximum acceleration, but it also drains the battery faster.
- **Keep your software up to date:** Tesla regularly releases software updates that improve performance and add new features.


Additional Tips

- Familiarize yourself with the touchscreen: The touchscreen is the central control center for your Tesla. Learn how to navigate it and access different features.
- Join the Tesla community: There are many online forums and groups where you can connect with other Tesla owners and learn from their experiences.
- Attend Tesla events: Tesla hosts events and workshops where you can learn more about your car and get hands-on experience.

With these basic tips, you'll be well on your way to enjoying your new Tesla car. Remember to refer to the Tesla owner's manual for more detailed information and always practice safe driving habits.

ALL YOU NEED TO KNOW ABOUT TESLA CAR: tesla car basic tips for beginners

★ ★ ★ ★ ★ 5 out of 5
Language : English



File size : 17307 KB

Text-to-Speech : Enabled

Screen Reader : Supported

Enhanced typesetting : Enabled

Print length : 52 pages


Lending : Enabled





50 Amazing Color Paintings Of Pierre Paul Prud'Hon French Romantic Painter

Pierre Paul Prud'Hon (1758-1823) was a French Romantic painter known for his graceful and ethereal compositions. His work is characterized by soft colors, delicate brushwork,...



Doctor Who Origin Stories: A Comprehensive Exploration of the Time Lord's Beginnings

The Mysterious Doctor The Doctor, the enigmatic protagonist of the long-running British science fiction television series Doctor Who,...