
## Tutor for Thoughtful Trombone Practice for Bass Clef Readers

The trombone is a beautiful and versatile instrument that can be used to play a wide variety of music. However, learning to play the trombone can be challenging, especially if you are new to reading bass clef.



Zen and the Art of the Trombone: A tutor for thoughtful trombone practice for bass clef readers by Kevin Morgan

🚖 🚖 🚖 🌟 🗧 5 ou	t of 5
Language	: English
File size	: 10192 KB
Text-to-Speech	: Enabled
Screen Reader	: Supported
Enhanced typesetting	: Enabled
Word Wise	: Enabled
Print length	: 38 pages
Lending	: Enabled



This comprehensive guide will provide you with all the information you need to get started with thoughtful trombone practice, including tips on how to read bass clef, choose the right mouthpiece, and develop good practice habits.

#### **Reading Bass Clef**

Bass clef is a musical notation system that is used to write music for lowpitched instruments, such as the trombone. It is different from treble clef, which is used to write music for high-pitched instruments. The bass clef is made up of two lines and three spaces. The lines are called the F line, the A line, and the C line. The spaces are called the G space, the B space, and the D space.

The notes on the bass clef are named according to their position on the staff. The note on the F line is called F, the note on the A line is called A, and so on.

To learn how to read bass clef, you can use a variety of resources, such as books, online tutorials, and apps.

#### **Choosing the Right Mouthpiece**

The mouthpiece is an important part of the trombone. It is what you use to blow air into the instrument and produce sound.

There are many different types of mouthpieces available, each with its own unique sound and feel. It is important to choose a mouthpiece that is right for you and your playing style.

When choosing a mouthpiece, you should consider the following factors:

- Your playing level
- Your musical style
- Your embouchure

If you are a beginner, it is a good idea to start with a mouthpiece that is designed for beginners. These mouthpieces are typically smaller and easier to play than more advanced mouthpieces. As you progress in your playing, you may want to experiment with different types of mouthpieces to find the one that best suits your needs.

#### **Developing Good Practice Habits**

Developing good practice habits is essential for becoming a successful trombone player.

Here are a few tips for developing good practice habits:

- Set aside a specific time each day to practice.
- Choose a variety of exercises and pieces to practice.
- Focus on your technique and make sure you are playing correctly.
- Listen to yourself play and identify areas where you can improve.
- Be patient and persistent. It takes time to develop good trombone playing skills.

Learning to play the trombone can be a challenging but rewarding experience.


By following the tips in this guide, you can develop the skills and knowledge you need to become a successful trombone player.

So what are you waiting for? Pick up your trombone and start practicing today!

: English

Zen and the Art of the Trombone: A tutor for thoughtful trombone practice for bass clef readers by Kevin Morgan ★ ★ ★ ★ ★ 5 out of 5

Language




File size	:	10192 KB
Text-to-Speech	:	Enabled
Screen Reader	:	Supported
Enhanced typesetting	;	Enabled
Word Wise	;	Enabled
Print length	;	38 pages
Lending	:	Enabled





### 50 Amazing Color Paintings Of Pierre Paul Prud'Hon French Romantic Painter

Pierre Paul Prud'Hon (1758-1823) was a French Romantic painter known for his graceful and ethereal compositions. His work is characterized by soft colors, delicate brushwork,...



# Doctor Who Origin Stories: A Comprehensive Exploration of the Time Lord's Beginnings

The Mysterious Doctor The Doctor, the enigmatic protagonist of the longrunning British science fiction television series Doctor Who,...